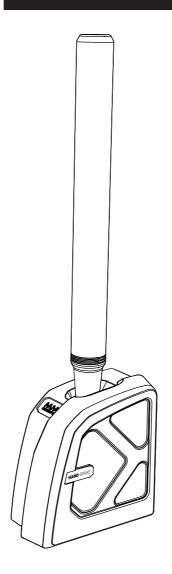
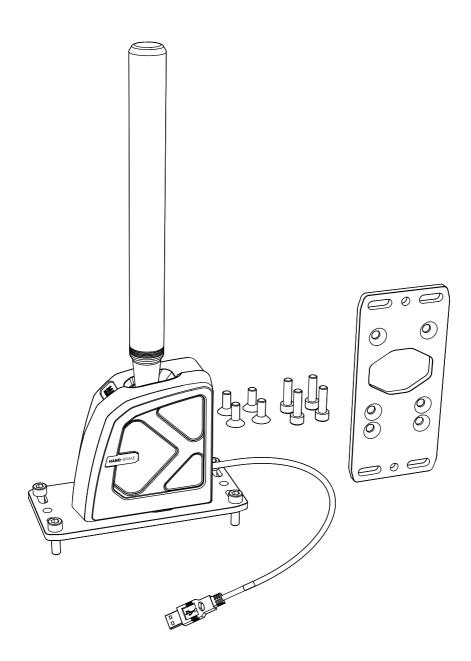


HAND · BRAKE

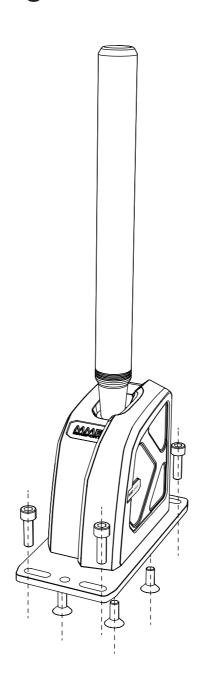


QUICK GUIDE

1. Package content

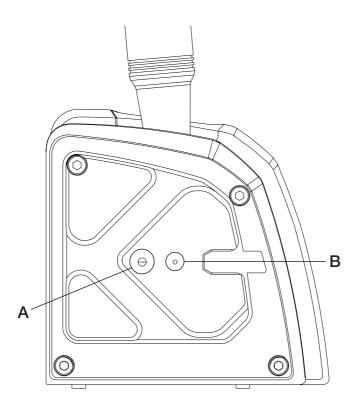


2. Mounting



3. Calibrating pressure

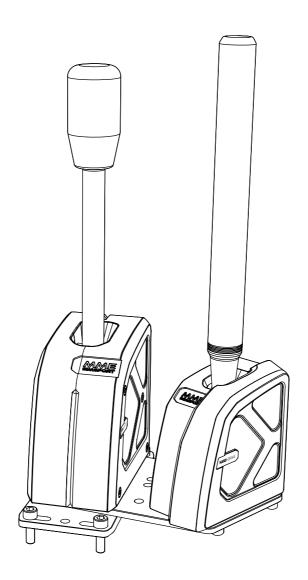
Handbrake shipped has already been calibrated. Re-calibration is needed only, if different pressure is desired.



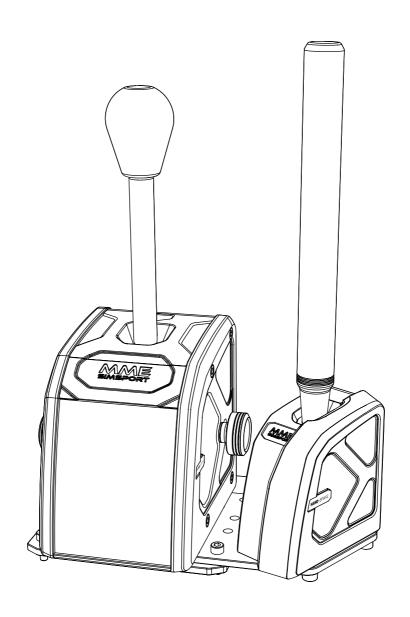
Calibration steps:

- 1. Use small bit to access the calibration button **(B)** and hold that button for 3 seconds.
- 2. LED (A) will start to blink.
- 3. Move the lever to desired position. This will be your new maximum pressure.
- 4. After 5 seconds LED will blink fast 5 times. Calibration is finished.

4. Connecting with shifters



HB + SEQ



HB + H+SEQ





Sim Racing Technology

MME Motorsport ltd. Dobračevska 55 4226 Žiri Slovenia

www.mme-motorsport.com/en/